
## **Water-Wise Gardening**



## <u>Permaculture</u>



#### Fruits and Nuts need no Water


5 gallons/month First 2-3 years Then only in very Dry Weather





## **Low Water Crops**


Squash, Pumpkins Peppers





### **High Water Use**

Potatoes, Corn



Tomatoes, Beans



## **Winter Planting**

#### Winter Wheat/Oats Fava Beans/Leeks





## Mulch, Mulch, Mulch, Mulch



## Mulch, Mulch, Mulch, Mulch



## Mulch, Mulch, Mulch, Mulch

**Cover Crop** 

Cardboard/Newspaper





## Weed Removal



## **Proper Watering Amounts/Times**



## **Test Soil By Hand**

Soil SHOULD Dry Out

More Water in Hot Weather





#### You Do Need to Water

Oct- April

No Water needed

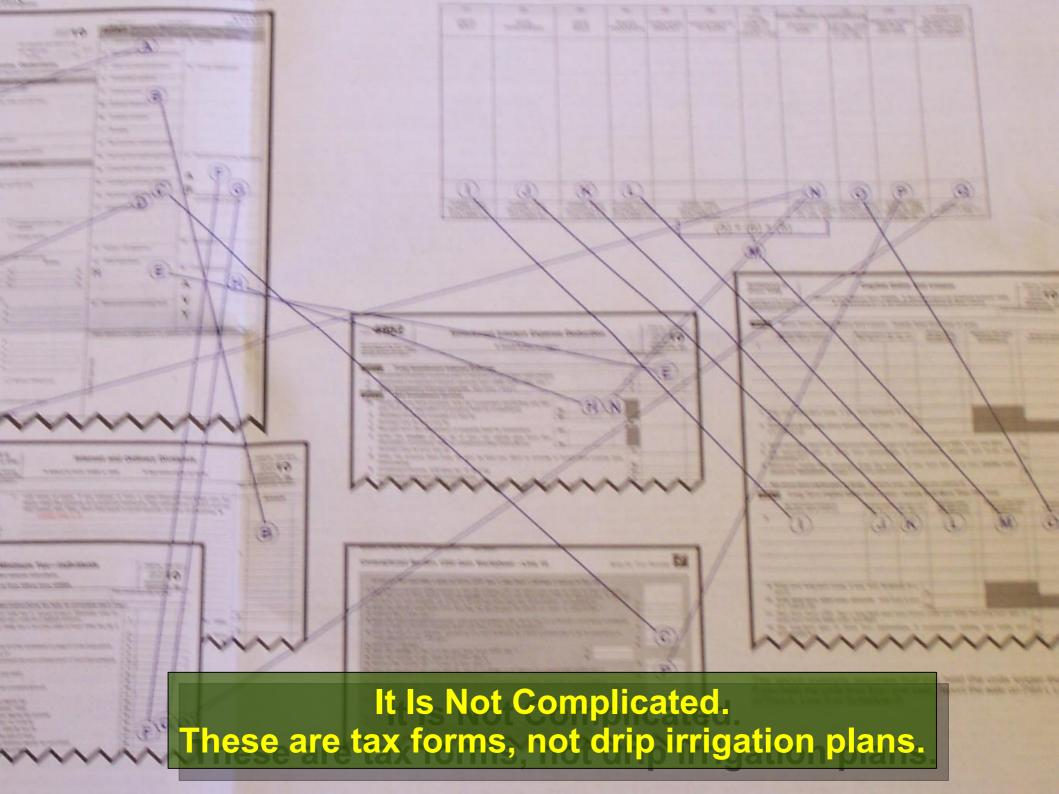
May-Sept

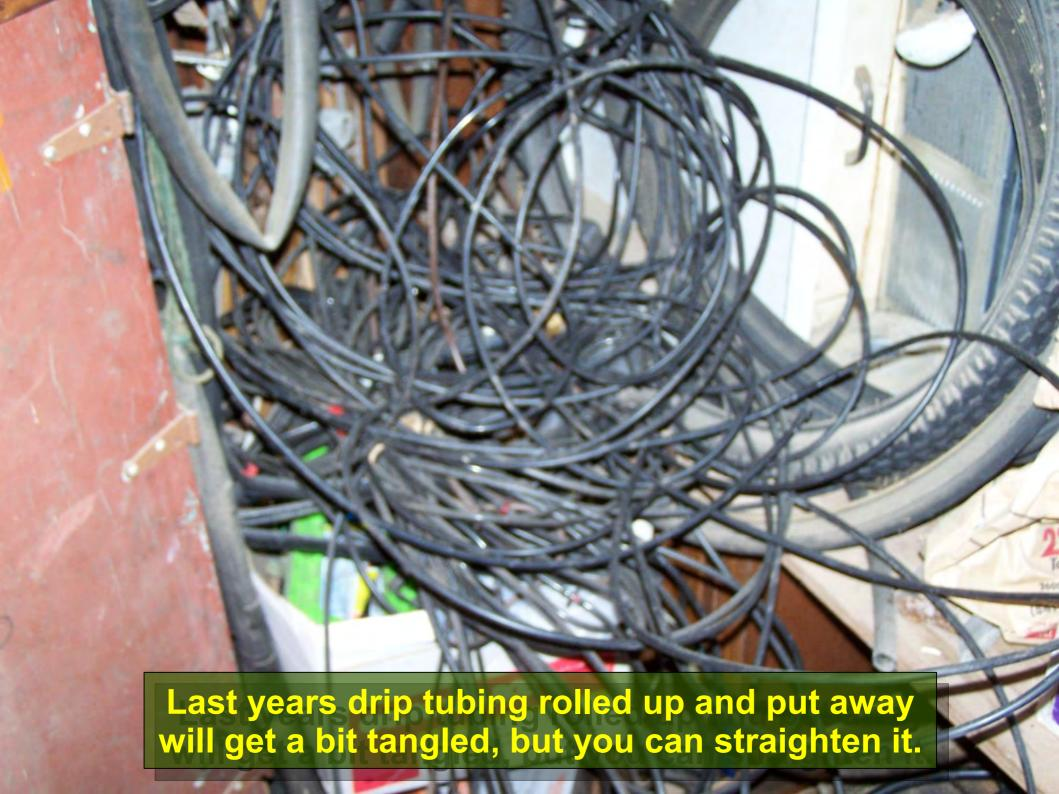
12"-20" Needed

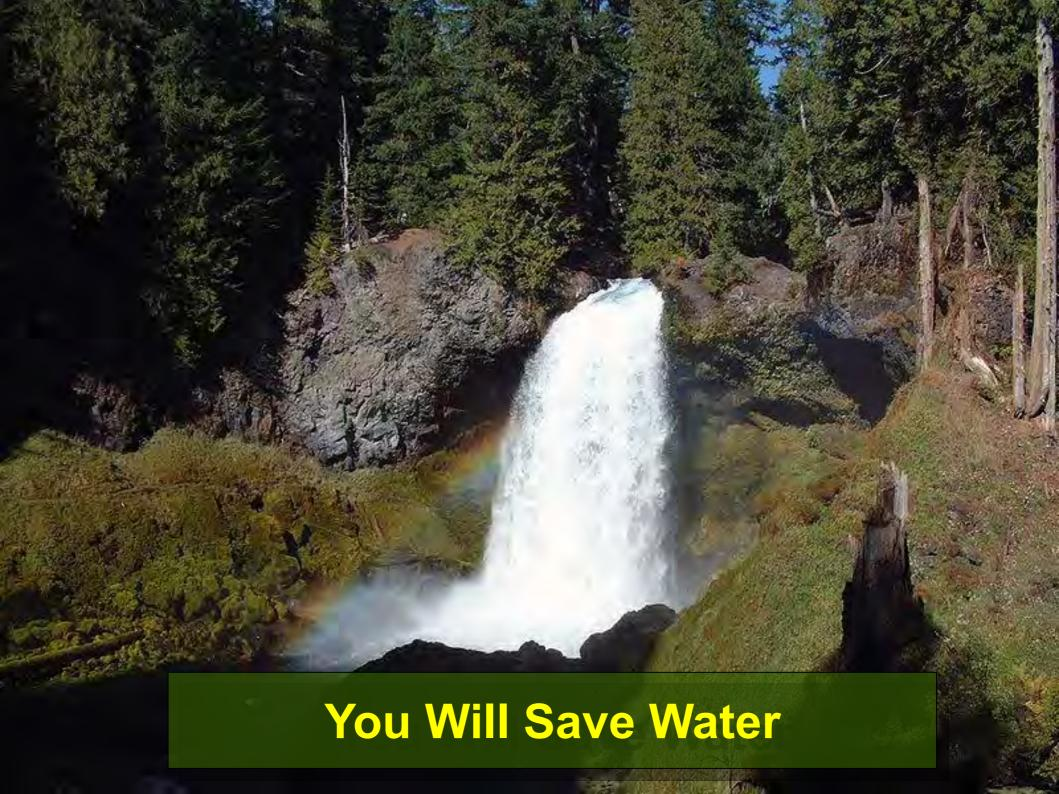
















### Advantages of Drip Irrigation



- Save Water -- Water applied to the soil, under mulch, goes to roots instead of evaporating
- Weeding Reduced Don't water themthey won't grow
- Plants Stay Dry Reduces disease, mold, mildew, cracking

This is a drip emitter. It will put out a measured amount of water-- say 1 gallon per hour. Emitters come in different rates, and styles

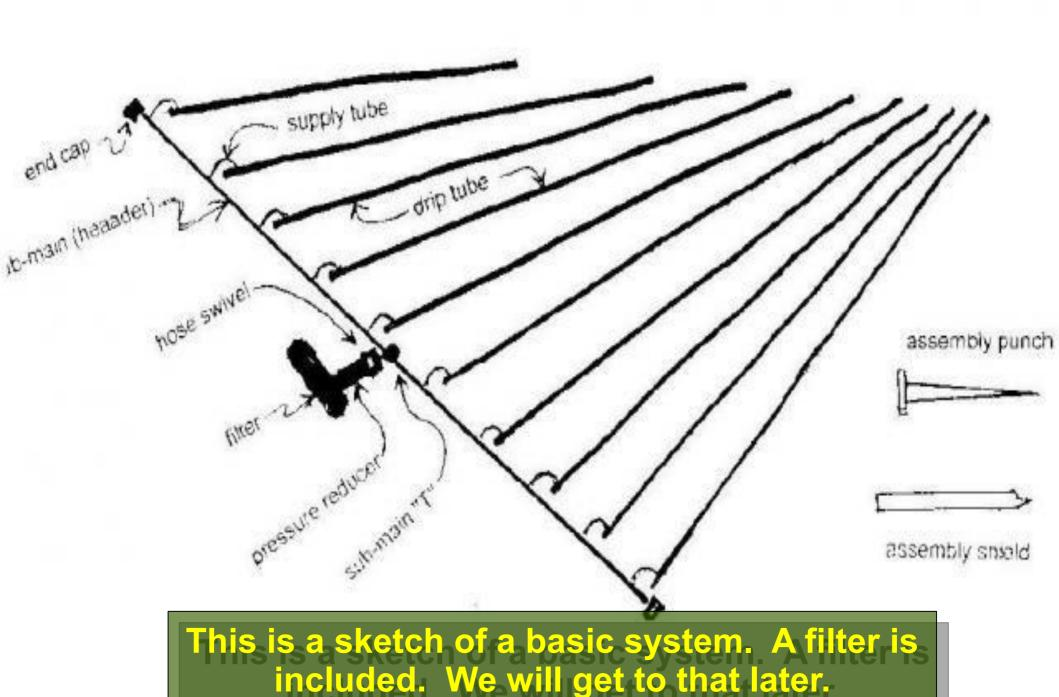


### Drip Irrigation Is VERY Simple

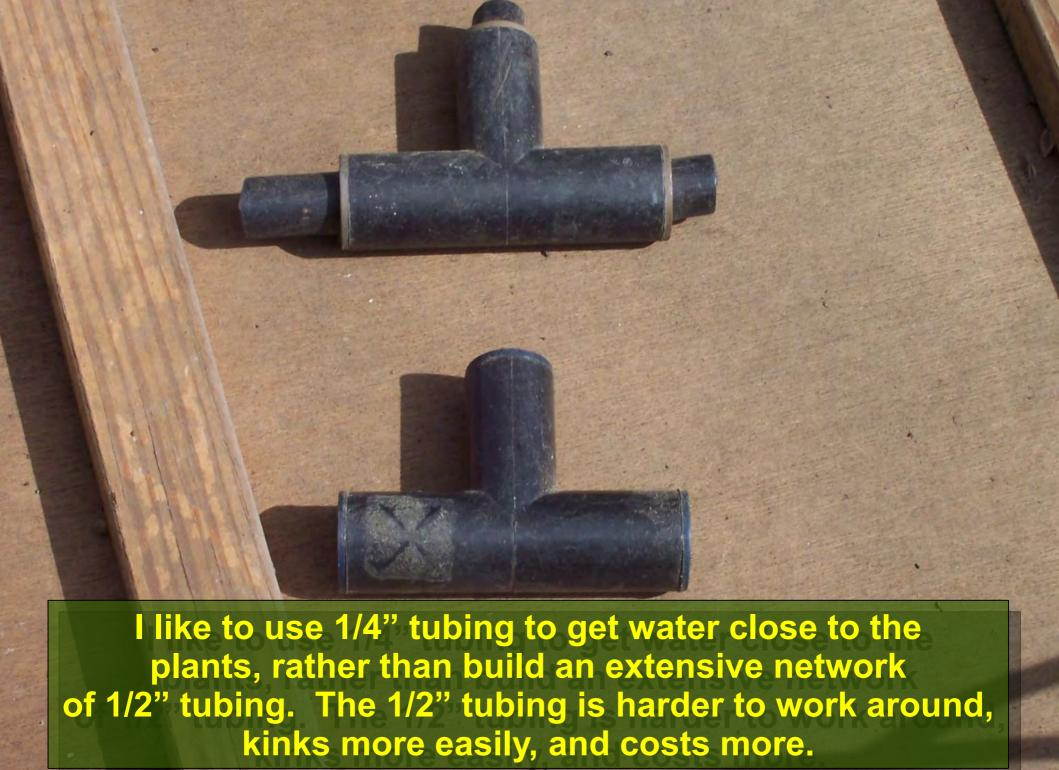


#### You Will Need

- Water Supply
- Pressure Reducer (most systems)
- Main Line 1/2"
- Drip Lines –
   for bed crops
- Individual Drippers for single plants






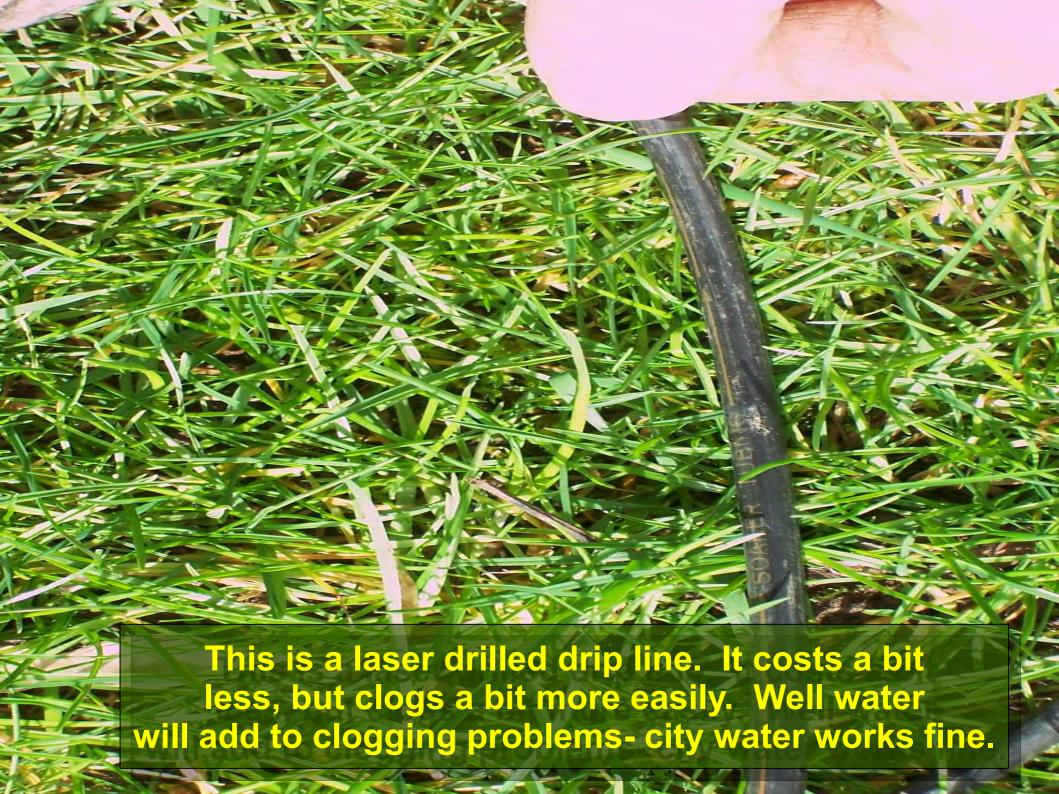


#### Three Kinds Of Drip Tubes



- Inserted Drip Hole- Clogs less
- Drilled Drip Hole--Less expensive- more prone to clogging
- 1/4" Soaker Hose Should be used alone to keep water distribution equal





# Pay Attention- this is all you need to know









#### Hose and Pressure Reducer



# Pressure Reducer and ½" plastic soft plastic line



## End Cap on Soft Plastic 1/2" line



## 1/4" line leading to perforated drip line, or drip emitters (1 or 2 gph)



#### Drip Tube Advantages



- Helps Germination-Turn water on to dampen seeds.
- Keeps Weeds Down You water the seedsnot the weeds.




#### **Drip Emitters**



- In Line Style- String together a large number.
- End of the line style.
   Build a line with emitters branching off.
- A combination works well

Notice the in-line dripper has a tube holding Ridge at both ends. Don't use an end dripper where an in-line dripper should be used, or your downline emitters will be dry



#### End of the Line

### In Line









### Insert 1/4 " tubing like an IV



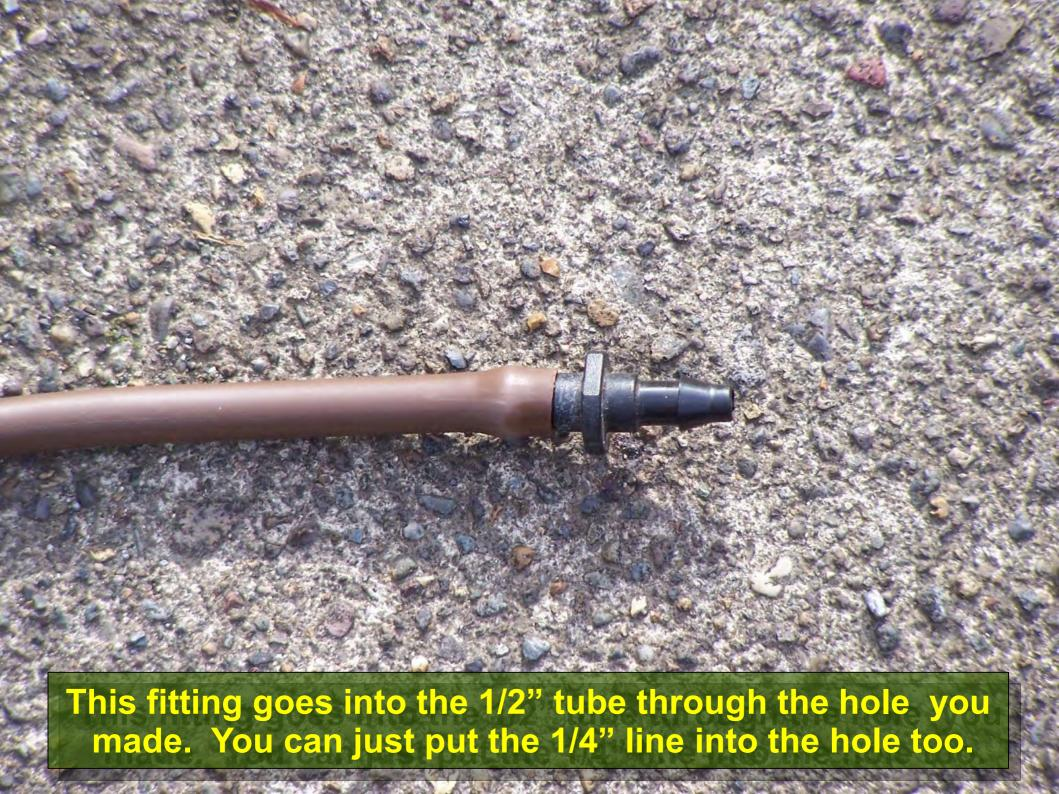


### Attaching Lines to 1/2" Main Line



- Use A Poker Tool
- Use A Gutter Spike
- Use A Hole From Last Year, or the year
   before, or the year before,
   or the year before...
- Have Plugs For Old Holes







# Less leakage if you skip the connector



#### The End of the Distribution Line






### Other Drip Systems




- Drip Tape- Cheaper, but good for ag uses.
- Soaker Hoses- Can be used, but usually put too much water down, and put it down in the wrong places.



### **Drip Tape**






### **Drip Tape Differences**



- This is the supply for the drip tape system
- No Pressure Reducer
- Does Not Go Around Corners Well
- Is More Subject to Sun Damage

### Disadvantages To Drip Systems





### Real Problems With Drip Systems



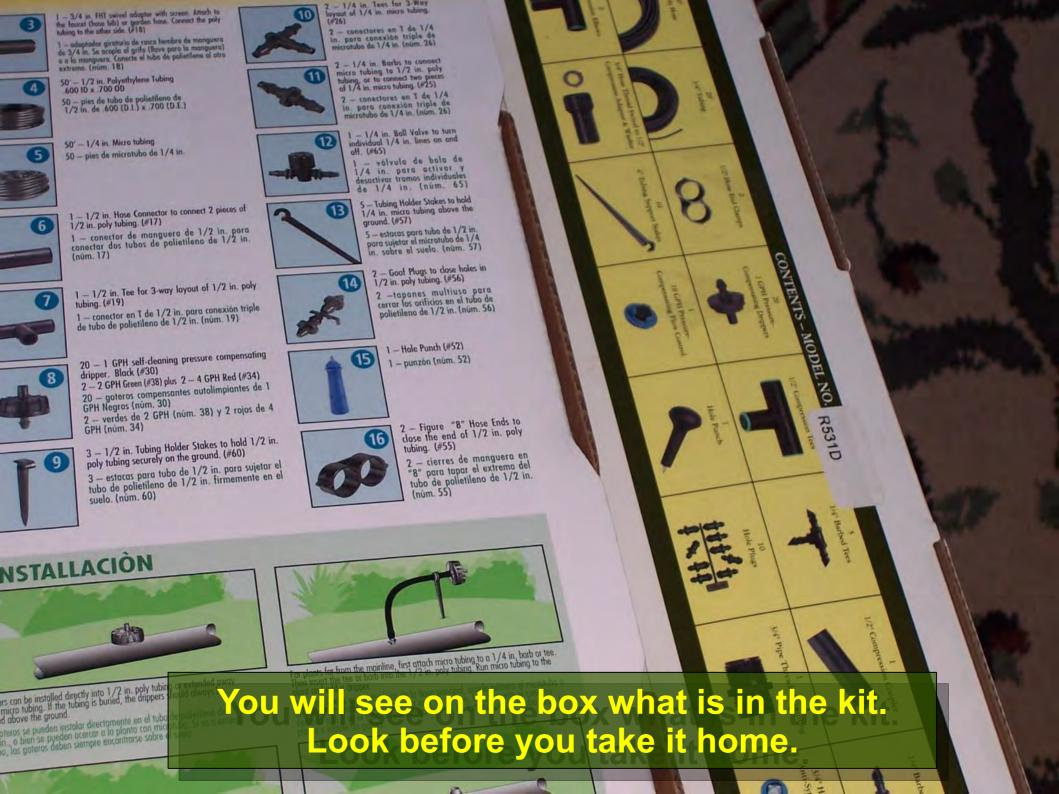
- Lines/Emitters May
   Get Clogged- Use a
   filter as in the picture.
- Some Spot Watering May Be Needed


#### Where To Get Materials



Buy A Kit – may fit your needs.

Buy Parts – y cost a little re. Split parts n friends.







### Seeds and/or Plants




- Some plants need a head start
- Tomatoes/Peppers
- Melons
- Sometimes you are busy
- Broccoli/Cauliflower
- Sometimes you are Hungry
- Onion starts
- Leek plants

### Organic Seeds for organic plants

# Treated seed is usually colored

 GMO seed is not Organic, and is very rare for home gardeners.

• Do you grow soybeans?





# Seed Saving from your own garden

Fava Beans

Poppy Seeds





# Seed Saving from your own garden You are the breeder

Fava Beans



Save the survivors/thrivers



### Let Plants go to seed.

Lettuce- Let plants go to seed Sorrel-Perennial vegetable Look for sprouts in the spring

Seeds sprout to expand or give away





### Hybrid Seeds don't breed true

Pollen from Tassels

Goes down silks






### Squash Hybrids may be good, or...





### Squash Variety- Compost pile





## Seeds last a long time. Larger Last Longer

Carrot Seeds 2-3 years

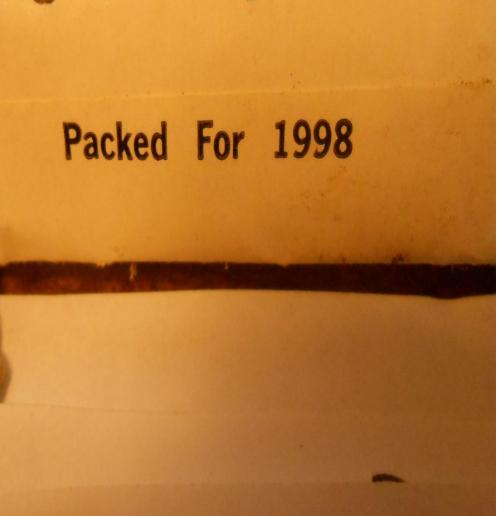
Lotus Seeds 1000 + Years






### Plant the freshest seed you can





### Plant the freshest seed you can Unless you have sentimental attachment





# Check for pests in beans 48 hours in freezer will kill them

#### Weevil



